Fristam FKL Positive Displacement Pump

-



Engineered For Lasting Performance®



Engineered For Lasting Performance

Fristam is an international manufacturer of sanitary centrifugal and positive displacement pumps, mixers, and blenders, respected for unmatched product performance, reliability, and technical superiority. Fristam was founded in 1909 and manufactured its first pump in 1931. Today, Fristam equipment can be found in many of the world's top beverage, brewing, bio-pharmaceutical, and food processing companies.

WHY CUSTOMERS CHOOSE FRISTAM


"simply better pumps" "reliable, dependable" "high standards for sanitization" "people that help solve problems"

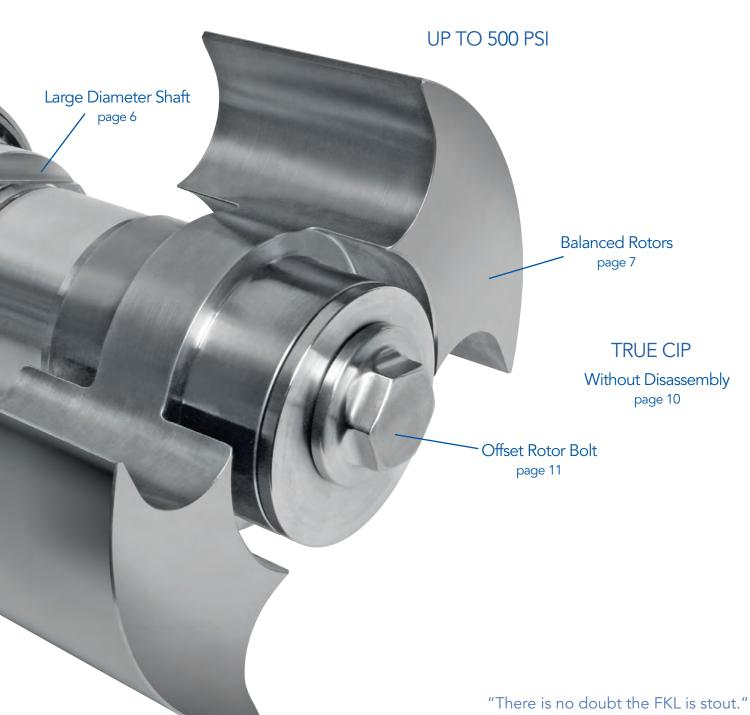


Friedrich Stamp, Founder

Reliability Begins on the Inside

Stop rebuilding, replacing, and spending your valuable time on other PD pumps. The solid design, precise machining, and robust construction of a Fristam FKL ensures efficiency and operational reliability. Fristam pumps simply run better and last longer.





- Consumer and industrial chemical manufacturer

Stronger Shaft

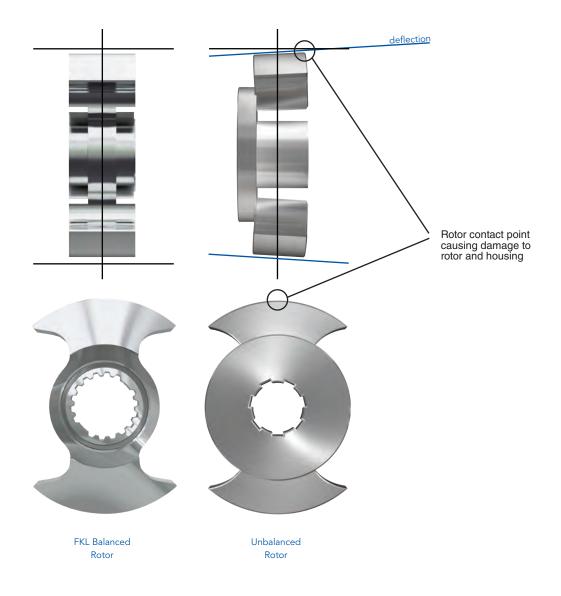
The diameter of a Fristam FKL shaft is up to 25% larger than other manufacturers' shafts. It's made from a solid piece of 316L stainless steel and has a shorter overhung load to withstand elevated pressures without breaking.

In a less robust pump, the deflecting shaft and rotor strike the pump housing with every revolution. This continual rubbing wears not only the rotors but the internal surface of the pump, increasing its clearances. With an FKL, clearances remain tight and efficiencies remain high, saving you a costly rebuild or pump replacement.



Balanced Rotors

Fristam FKL rotors are balanced, meaning the support hub is centered so that force acts through the center of the rotor to keep the lobes from distorting. Other pumps' unbalanced rotors do not distribute force evenly. At higher pressures, unbalanced rotors can bend at their tips (deflection), further damaging the pump.



Gearbox – The Business End

The gearbox may be the most important part of a pump when it comes to long life and uninterrupted performance.

LOW MAINTENANCE LUBRICATION

The FKL uses petroleum or food grade oil instead of grease to lubricate its gears. With this design, the oil lasts eight times longer than grease and only needs to be changed once every 4,000 hours. Using oil avoids the need for grease change-out and eliminates grease-related contaminant build-up that reduces bearing life.

BEARING-SUPPORTED GEARS

Fristam gears are located between the front and rear bearings for even load distribution and less shaft deflection. FKL gears are straight-cut for easy timing.

LARGE BEARINGS

The FKL uses large bearings for longer bearing life, meaning less maintenance. Quite simply, larger means stronger, and stronger lasts longer.



Gearbox – Revolutionary Design

The Fristam FKL's revolutionary split-style gearbox provides quick and easy access to bearings and shafts (available on models 15–250).



EASY ACCESS


Using simple forcing studs, the gearbox halves can be separated in less than one minute.

COMPLETE SHAFT ASSEMBLY

Once separated, only a few bolts need to be loosened; then, the entire shaft, gears, and bearings assembly can be removed as one complete set.

SIMPLE REASSEMBLY

Reassembly is just as simple, and there is no need for an arbor press to reinstall the shaft assembly into the gearbox or to join the two gearbox halves.



"It has proved to clean perfectly and drastically reduce our maintenance costs and downtime."

—Egg Product Processor

True CIP - No Disassembly Required

The FKL is the first close-clearance PD pump to be designed for "True CIP" (Clean In Place). A proper CIP system allows the pump to operate during cleaning.

NO ROTOR REMOVAL

Fristam's FKL needs nothing removed from the pump for CIP. The cover and rotors remain in place. This provides a simple and effective solution with minimal downtime.

NO DAMAGE

Eliminating rotor removal and reinstallation reduces costly downtime and eliminates the chance of damaging pump parts, or worse yet, injuring employees.

NO PERFORMANCE LOSS

Other manufacturers have retrofitted their designs to accommodate CIP by increasing the internal slip path. This "shortcut" significantly reduces efficiency. The FKL cleans in place without losing any performance.

Designed For Easy Maintenance

A rounded exterior provides a sleek look and maximum cleanability. An ultra-clean stainless steel gearbox is optional for difficult environments.

SEAMLESS SEAL CHANGEOVER

FKL seals are completely contained within a cartridge. They can be preassembled and shelved for easy, onepiece replacement.

Additionally, no housing or pump modification is needed to change the Fristam FKL from a single seal to a double seal or from an O-ring seal to a mechanical seal.

OFFSET ROTOR BOLTS

Traditional rotor nuts can back-off when pumping viscous products. Once loose, they can severely damage pumps. The FKL is equipped with offset rotor bolts that lessen the unwinding force of the product.

As it rotates eccentrically, the bolt provides natural agitation to promote cleanability in the cavity.

EXTENDED HOUSING STUDS

The long housing studs guide the housing past the shaft during assembly and disassembly. This protects against housing-to-shaft contact to prevent accidental seal and shaft damage.







Dairy, Meat, & Food

DAIRY AND CHEESE

The dairy industry has long been the staple of Fristam Pumps' user base. Fristam knows dairy. From gentle cream transfer to pumping frozen butter, the FKL can handle almost anything.

The large-capacity FKL 580 is becoming the 'Curd Pump' of choice in dairies. Its gentle transfer capability allows the FKL to maintain product integrity, increases fat content and reduces fines for better curd yield.

- · Milk & cream
- · Yogurt & sour cream
- · Cheese curd & whey
- · Butter
- · Cream cheese
- · Processed cheese
- \cdot Sweetened condensed milk

MEAT AND POULTRY

Large rectangular inlets and front cover discharges are available to keep meat products, such as MDM, moving. Heavy-duty construction allows the FKL to withstand differential pressures up to 500 psi and adapt to variable product throughput requirements.

A stainless steel gearbox option is provided for difficult environments.

- · Slurry
- · Mechanically deboned meat
- · Ground poultry
- · Whole & liquid egg
- \cdot Salted egg yolk
- \cdot Meat emulsion
- \cdot Blood plasma

FOOD & BAKING

Options for Kolsterising® and tungsten carbide coating, along with alloys Hastelloy® and AL-6XN®, make the FKL more resistant to internal wear.

The FKL is a favorite for abrasive products, including chocolate and fruit puree. In fact, Fristam has developed a special jacketed single seal and rotor clearances for chocolate processors.

De-gassing covers are available to allow the FKL to pump dough and products with entrained air.

- · Chocolate & peanut butter
- · Tomato sauce & paste
- \cdot Condiments & dressings
- \cdot Dough, batter & sponge
- · Fruits, fillings, & frostings
- · Soup & stew
- · Masa paste
- Starch slurry



Beverage, Industrial, & Pharmaceutical

BEVERAGE AND BREWING

The FKL accommodates high pressures for syrups and other viscous products. Its close clearances reduce slip on thin products, increasing efficiency. Also, the FKL has excellent suction capabilities.

- · Soft drink syrup
- · Juice concentrate
- · Beer & wort
- · Yeast
- · Corn syrup
- · Coffee extract
- · Malt extract

INDUSTRIAL

The FKL can also fulfill the needs for processing beyond food and beverage. Its close clearances allow the FKL to pump thinner industrial liquids, and the variety of alloys can handle abrasive or caustic products.

- \cdot Biodiesel
- · Solvent
- \cdot Glue
- $\cdot \; \mathsf{Paint}$
- · Dye
- · Glycerine

PHARMACEUTICAL & COSMETIC

The ultra-clean FKL has 316L stainless steel components standard. Special castings are available in low-ferrite stainless steel or high-performance alloys such as Hastelloy[®] and AL-6XN[®].

Class VI elastomers are standard for pharmaceutical applications, with perfluoroelastomers available. Seal material options include stainless steel, ceramic, silicon carbide, and tungsten carbide.

Electropolishing and enhanced internal surface finishes to 15 Ra are available on most products.

Casing drain and mounting options provide complete drainability critical for long-term system cleanliness. The FKL can be easily configured for steamin-place sterilization, with no external cooling devices required.

- · Cell broth
- \cdot Resin
- · Syrup
- \cdot Lotion and cream
- \cdot Toothpaste
- · Dye
- · Shampoo & soap

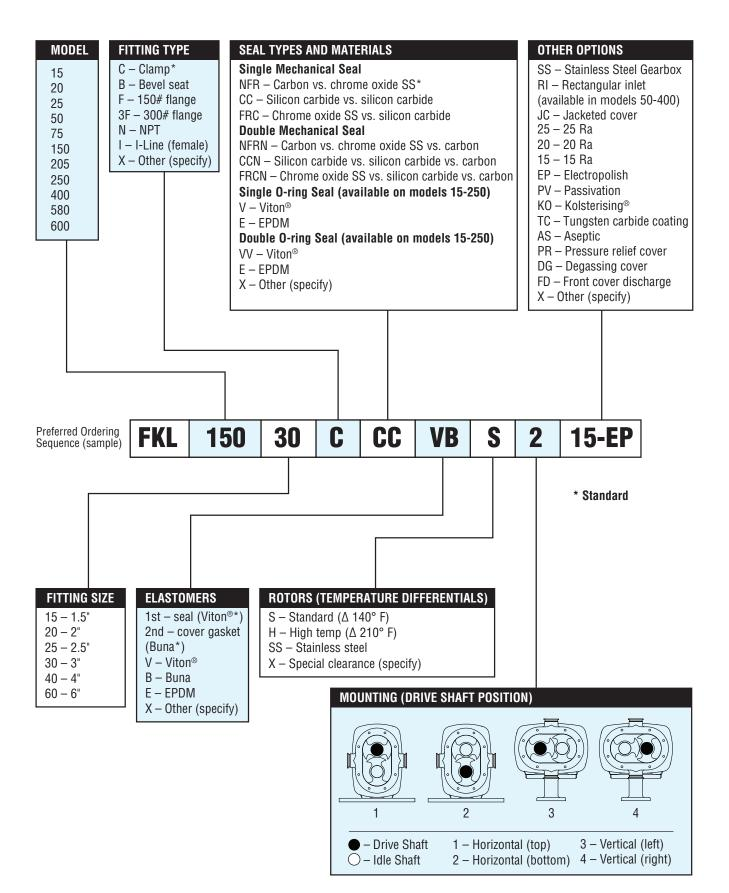


FKL Model Specifications

Model		15	20	25	50	75		
Displacement	gal/rev	0.016	0.032	0.056	0.096	0.156		
(at max rpm)	gpm	15.5	25.6	33.6	57.6	93.6		
	l/m	58.7	96.9	127.2	218	354		
	m³/hr	3.5	5.8	7.6	13.1	21.3		
	I							
Speed (max)	rpm	1000	800	600	600	600		
Pressure (max)	psi	200	200	300	500	500		
	bar		14	21	35	35		
Fittings								
Housing		1.5" clamp	1.5" clamp	1.5" clamp	2.5" clamp	2.5" clamp		
Seal Flush Thread	1/16" NPT	1/16" NPT			1/16" NPT			
Special Options								
Rectangular Inlet	Rectangular Inlet		N/A	N/A	Yes	Yes		
O-Ring Seal		Yes	Yes	Yes	Yes	Yes		

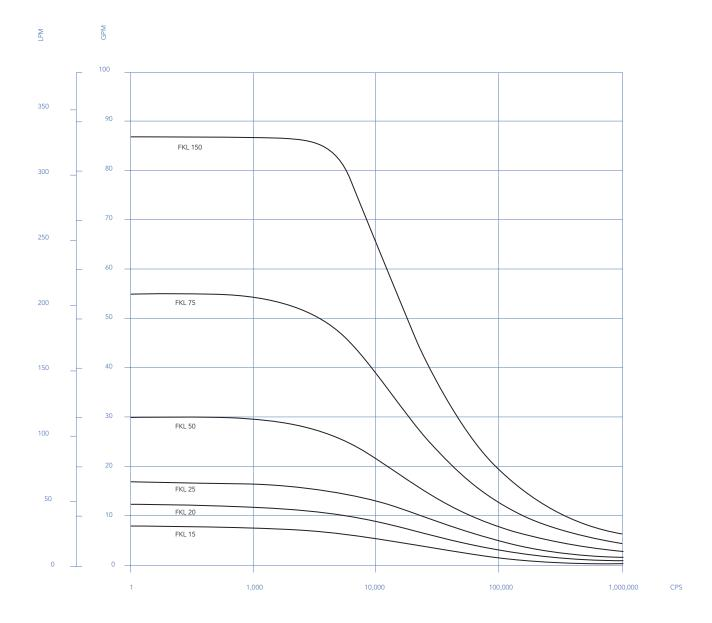
Model		150	205	250	400	580	600	
Disula sum sut		0.050	0.45	0.54	0.74	4.00	0.04	
Displacement	gal/rev	0.259	0.45	0.54	0.74	1.82	2.24	
(at max rpm)	gpm	155	270	324	444	728	896	
	l/m	588	1022	1226	1681	2756	3392	
	m³/hr	35.3	61.3	73	100	165	203	
Speed (max)	rpm	600	600	600	600	400	400	
Pressure (max)	Pressure (max) psi		500	500	500	300	300	
	bar		35	35	35	21	21	
Fittings								
Housing		3" clamp	4" clamp	4" clamp	6" flange	6" flange	6" flange	
Seal Flush Thread		1/16" NPT	1/16" NPT	1/16" NPT	1/16" NPT	1/8" NPT	M10 x 1.5	
Special Options								
Rectangular Inlet		Yes	Yes	Yes	Yes	N/A	N/A	
O-Ring Seal		Yes	Yes	Yes	N/A	N/A	N/A	

FKL Options and Ordering Matrix



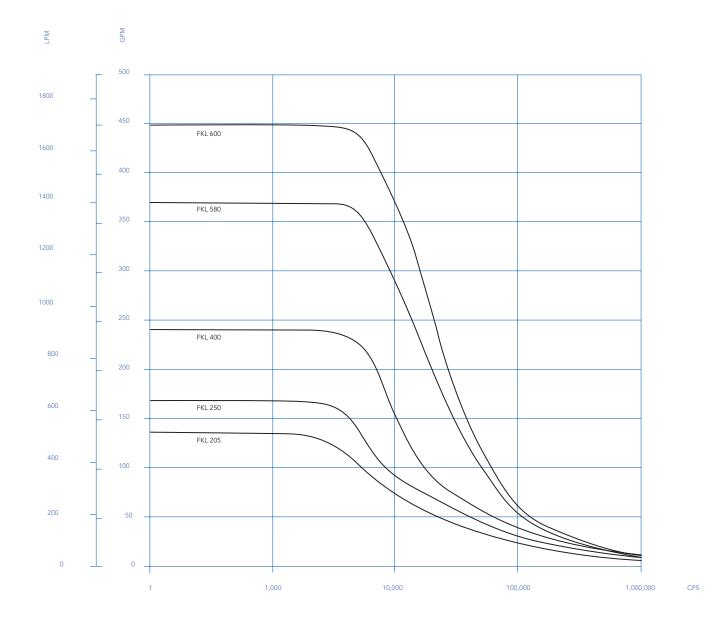
Composite Performance Curves

FKL MODELS 15-150

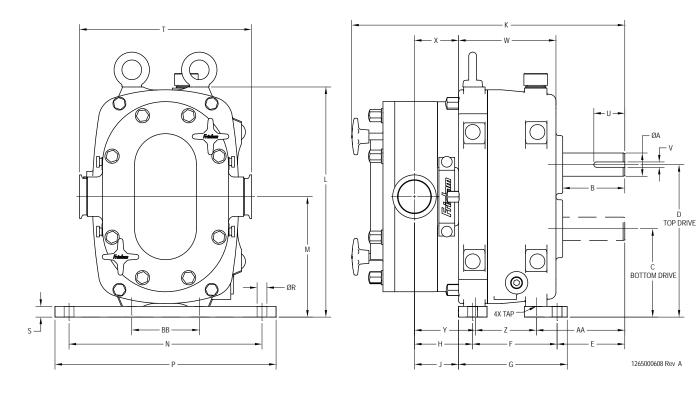


Curves are based on 70°F water and full–speed operation





FKL Dimensional Drawing



		DIMENSIONS IN MILLIMETERS (INCHES)												
PUMP MODEL	INLET/ OUTLET	ØA	В	С	D	E	F	G	н	J	к	L	М	Ν
FKL 15	1-1/2" CLAMP	3/4"	62.5 (2.46")	71.5 (2.81")	137.5 (5.41")	82 (3.23")	82 (3.23")	107 (4.21")	39 (1.54")	27 (1.06")	277 (10.91")	199.5 (7.85")	104.5 (4.11")	150 (5.91")
FKL 20	1-1/2" CLAMP	3/4"	62.5 (2.46")	71.5 (2.81")	137.5 (5.41")	82 (3.23")	82 (3.23")	107 (4.21")	39 (1.54")	27 (1.06")	280 (11.02")	199.5 (7.85")	104.5 (4.11")	150 (5.91")
FKL 25	1-1/2" CLAMP	1-1/4"	61 (2.40°)	93.5 (3.68")	173.5 (6.83")	76 (2.99")	117 (4.61")	155 (6.10°)	84 (3.31")	65 (2.56")	358 (14.09*)	254.5 (10.02")	133.5 (5.26")	219 (8.62")
FKL 50	2-1/2" CLAMP	1-3/8"	73 (2.87")	102.5 (4.04")	192.5 (7.58")	120.5 (4.74")	85 (3.35")	136 (5.35")	88 (3.46")	63 (2.48")	391 (15.39")	282.5 (11.12")	147.5 (5.81")	240 (9.45")
FKL 75	2-1/2" CLAMP	1-5/8"	108 (4.25")	157 (6.18")	271 (10.67*)	118 (4.65")	150 (5.91")	193 (7.60")	103.5 (4.07")	78 (3.07")	483 (19.02")	409 (16.10")	214 (8.43")	343 (13.50")
FKL 150	3" CLAMP	1-3/4"	99.5 (3.92")	171 (6.73")	291 (11.46")	114 (4.49")	177.5 (6.99")	227.5 (8.96")	111.5 (4.39")	86.5 (3.40")	521 (20.51")	443 (17.44")	231 (9.09*)	364 (14.33")
FKL 205	4" CLAMP	2-1/4"	116 (4.57*)	174.5 (6.87")	323 (12.72")	143 (5.63")	182 (7.17")	233 (9.17")	113 (4.45")	87.5 (3.44")	577 (22.72")	478.5 (18.84")	249 (9.80")	381 (15.00")
FKL 250	4" CLAMP	2-1/2"	122 (4.80")	194.5 (7.66")	357 (14.06")	129.5 (5.10")	215 (8.46")	265 (10.43")	123 (4.84")	98 (3.86")	604 (23.78")	532.5 (20.96")	276 (10.87")	381 (15.00")
FKL 400*	6" CLAMP	2-7/8"	95 (3.74")	209.5 (8.25")	385.5 (15.18")	152.5 (6.00")	234 (9.21")	285 (11.22")	106 (4.17*)	80.5 (3.17")	637.5 (25.10")	569.5 (22.42")	297.5 (11.71")	432 (17.01")
FKL 580*	6" CLAMP	100 (3.94")	141 (5.55")	235 (9.27")	455 (17.93")	208 (8.19")	204 (8.03")	255 (10.03")	173 (6.80")	148 (5.81")	777 (30.60")	681 (26.81")	345 (13.58")	500 (19.69")
FKL 600*	6" CLAMP	100 (3.94")	141 (5.55*)	235 (9.27")	455 (17.93*)	208 (8.19")	204 (8.03*)	255 (10.03")	197 (7.75°)	172 (6.77*)	801 (31.54")	681 (26.81*)	345 (13.58*)	500 (19.69*)

		DIMENSIONS IN MILLIMETERS (INCHES)												
PUMP MODEL	INLET/ OUTLET	Р	ØR	S	т	U	V	W	х	Y	Z	AA	BB	TAP
FKL 15	1-1/2" CLAMP	170 (6.69")	10.5 (0.41")	9.5 (0.37")	173 (6.81")	50 (1.97")	4.8 (0.19*)	107 (4.21")	33 (1.30")	60 (2.36")	61.5 (2.42")	81.5 (3.21")	58 (2.28")	M8 X 1.25"
FKL 20	1-1/2" CLAMP	170 (6.69")	10.5 (0.41")	9.5 (0.37")	173 (6.81")	50 (1.97")	4.8 (0.19*)	107 (4.21")	33 (1.30")	60 (2.36")	61.5 (2.42")	81.5 (3.21")	58 (2.28")	M8 X 1.25"
FKL 25	1-1/2" CLAMP	241 (9.49")	11 (0.43")	12.5 (0.50")	198 (7.80")	33 (1.30")	6.4 (0.25*)	137 (5.39")	69.5 (2.74")	96 (3.78*)	93 (3.66*)	88 (3.46*)	84 (3.31*)	M10 X 1.5"
FKL 50	2-1/2" CLAMP	280 (11.02")	13.5 (0.53")	12.5 (0.50")	285 (11.22")	55 (2.17")	7.9 (0.31")	141 (5.55")	67.5 (2.66")	94.5 (3.72")	85 (3.35")	114 (4.49")	96 (3.78")	M10 X 1.5"
FKL 75	2-1/2" CLAMP	393 (15.47")	17.5 (0.69")	19 (0.75")	306 (12.05")	55 (2.17")	9.5 (0.38")	173 (6.81")	78.5 (3.09")	103.5 (4.07")	115 (4.53")	153 (6.02")	120 (4.72")	M16 X 2.0"
FKL 150	3" CLAMP	414 (16.30")	17.5 (0.69")	19 (0.75")	326 (12.83")	61 (2.40")	9.5 (0.38")	184 (7.24")	96.5 (3.80")	123.5 (4.85")	121 (4.76")	158.5 (6.24")	121 (4.76")	M16 X 2.0"
FKL 205	4" CLAMP	419 (16.50")	17.5 (0.69")	19 (0.75")	344 (13.54")	75 (2.95")	12.7 (0.50*)	222 (8.74")	88.5 (3.48")	126.5 (4.98")	155 (6.1")	156.5 (6.16")	182 (7.17*)	M16 X 2.0"
FKL 250	4" CLAMP	419 (16.50")	17.5 (0.69")	19 (0.75")	377 (14.84")	65 (2.56")	15.9 (0.63")	234 (9.21")	106.5 (4.19")	144.5 (5.69")	172 (6.77*)	151 (5.94")	182 (7.17")	M16 X 2.0"
FKL 400*	6" CLAMP	482 (18.98")	22 (0.88")	25.5 (1.00")	499.5 (19.66")	80 (3.15")	19 (0.75*)	285 (11.22")	81.5 (3.21")	106 (4.17")	234 (9.21")	152.5 (6")	300 (11.81")	M20 X 2.5"
FKL 580*	6" CLAMP	540 (21.25")	22 (0.88")	25.5 (1.00")	704 (27.72")	135 (5.31")	28 (1.10*)	254 (10.00")	148 (5.83")	173 (6.81")	204 (8.03")	209 (8.23")	403 (15.87")	M20 X 2.5"
FKL 600*	6" CLAMP	540 (21.25")	22 (0.88")	25.5 (1.00")	707 (27.83")	135 (5.31")	28 (1.10")	254 (10.00")	172 (6.77")	197 (7.76")	204 (8.03*)	209 (8.23")	403 (15.87")	M20 X 2.5"

* Models are not available in split gearbox design. Please visit www.fristam.com/usa for larger model drawings.

1265000609 Rev C







POSITIVE DISPLACEMENT



MIXING & BLENDING



Fristam Pumps USA 2410 Parview Road Middleton, WI 53562-2524 Tel +1 800 841 5001 Fax +1 608 831 8467 fristam@fristampumps.com www.fristam.com/usa

Part #1050000112 ©2012 Fristam Pumps USA